

FEATURES

• 1 isolate & 1 vent valves

Direct / Remote Mounting



APPLICATION

- · Isolation & venting of gauges, switches & transmitters
- · High pressure line shut off
- · Liquid & gas services

STANDARD SPECIFICATIONS

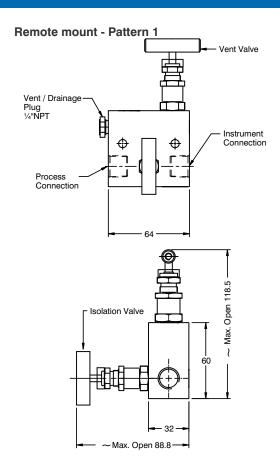
Mounting Remote Pattern 2 **AISI 316 SS** Wetted parts Instrument connection 1/2" NPT (F) PTFE Stem packing Process connection 1/2" NPT (M) Stem Conical metal tip Max. working pressure 413.7 bar (6000 psi)

Max. working temperature 240°C AISI 304 SS "T" bar handle

Drain port 1/4" NPT (F), plugged

DIMENSIONAL DRAWING



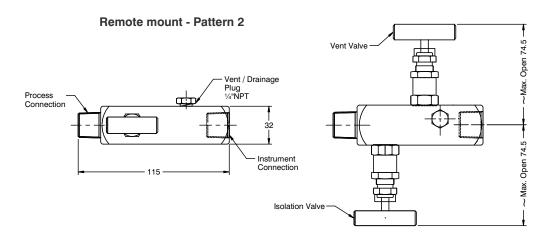


All dimensions are in mm.

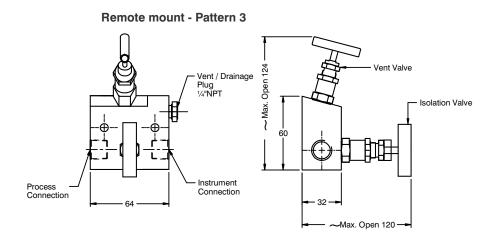


DIMENSIONAL DRAWING



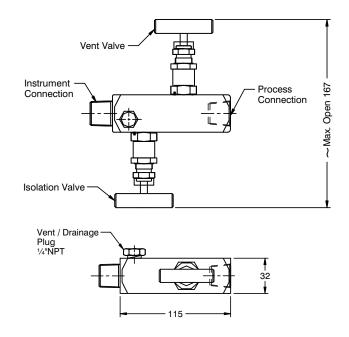








Remote mount - Pattern 4



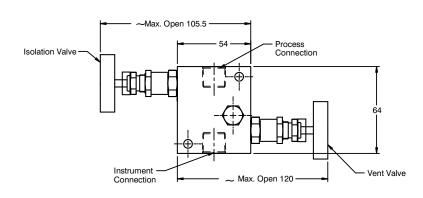
All dimensions are in mm.

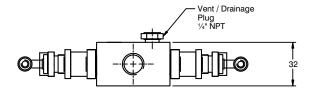


DIMENSIONAL DRAWING

Remote mount - Pattern 5

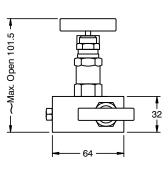


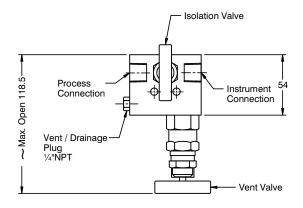




Remote mount - Pattern 6







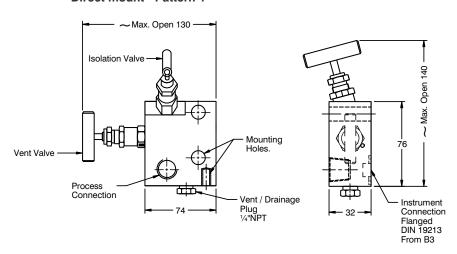
Remote mount - Pattern 7 Isolation Valve Max. Open 114 Process Connection Out Vent Valve O32 Process Connection In Vent / Drain Port ~Max. Open 126 -



DIMENSIONAL DRAWING

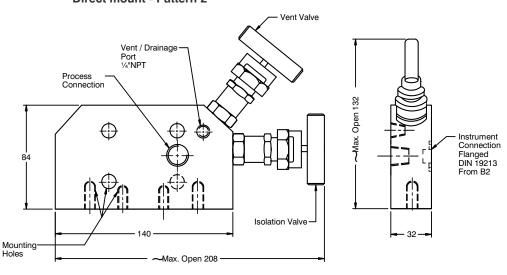


Direct mount - Pattern 1



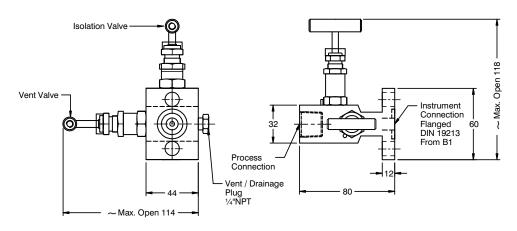


Direct mount - Pattern 2





Direct mount - Pattern 3

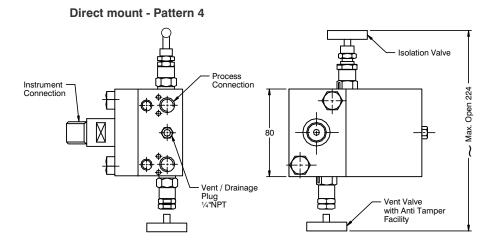


All dimensions are in mm.



DIMENSIONAL DRAWING





All dimensions are in mm.

ORDERING CODES

| 1. MOUNTING | | | | |
|---|--|---|-------------------------------------|-----|
| D | Direct | R | Remote | R |
| 2. TYPE | | | | 2 |
| 1 3 5 7 | Pattern 1 Pattern 3 Pattern 5 Pattern 7 | 2 4 6 | Pattern 2 Pattern 4 Pattern 6 | . 2 |
| 3. WETTED PARTS | | | | |
| MB MC MG MN 4. INSTF | Carbon Steel / AG AISI 304SS AISI 316L SS Monel K-500 | MF MM MO | AISI 316 SS Monel 400 | MF |
| 11N 13N 11B 13B 01N 03N 01B 03B FL5 CL5 FL6 | 1/8" NPT (F) | 14N 12B 14B 02N 04N 02B 04B 3 Forr | orm B2) | O4N |

| 5. STEM PACKING | | | | |
|--|--|--|---|------|
| Р | PTFE | G | Grafoil | Р |
| 6. PROCESS CONNECTION | | | | |
| 11N 13N 11B 13B 01N 03N 01B 03B 1SW 2SW 4SW 5SW | 3/8" NPT (F) 1/8" BSP (F) 3/8" BSP (F) 1/8" Socket-Weld 1/4" Socket-Weld 1/2" Socket-Weld 3/4" Socket-Weld | 14N 12B 14B 02N 04N 02B | 1/4" NPT (M) 1/2" NPT (M) 1/4" BSP (M) 1/4" BSP (M) 1/4" NPT (F) 1/2" NPT (F) 1/4" BSP (F) 1/2" BSP (F) | |
| 7. OTHER OPTIONS XY Circular Handle TN Tested to NACE standards TO Certification for Oxygen service TM Material test certificate 2.2 TH Hydro test certificate TC Material test certificate 3.1 XR Customized Marking XL Marking by laser | | | | · XL |

Ordering Example: M102-R-2-MF-04N-P-14N-XL

APPLICABLE ACCESSORIES

| A501 | Mounting Bracket, two valve manifold | A506 | Mounting bolts |
|------|--------------------------------------|------|----------------|
| A507 | Ring for flanged seal | A508 | Sealing gasket |

NOTES:

- 1. 1. Other connections are available, please contact factory for details.
- 2. Valve stem dust covers shall be identified with color codes according to their function as Blue = ISOLATE, Green = EQUALIZE & Red = DRAIN / VENT.
- 3. For option "F5 = Flange (DIN 19213 Form B1)", the CC distance shall be 54 mm.

© 2014 ITEC All rights reserved. Technica